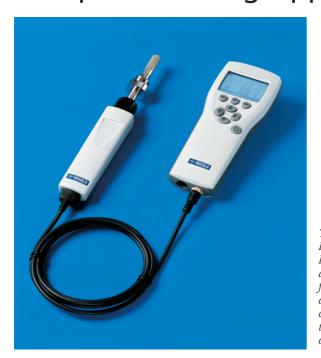






35 Vantage Point Drive // Rochester, NY 14624 // Call 1.800.800.5001

DM70 Hand-Held Dewpoint Meter for Spot-Checking Applications



The Vaisala DRYCAP*
Hand-Held Dewpoint Meter
DM70 offers accurate
and fast measurement
for industrial dewpoint
applications, such as
compressed air, metal
treatment and plastics
drying.

The Vaisala DRYCAP® Hand-Held Dewpoint Meter DM70 measures dewpoint temperature accurately over a wide measurement range. The probe may be inserted directly into pressurized processes, and it responds rapidly from ambient to process conditions. The sensor withstands condensation and fully recovers from getting wet.

Three DMP74 probe models

Three probe models, all with autocalibration, are available. The A and B models are both general purpose probes. The A model is for dewpoint range from -40 to +60 °C $\rm T_{d^*}$ and the B model for -60 to +20 °C $\rm T_{d^*}$. The C model is specifically developed for SF $_6$ gas with a dewpoint range down to -50 °C $\rm T_{d^*}$.

The B and C probe models have an additional Sensor Purge feature. The Sensor Purge heats and dries the sensor, making the response from ambient to dry conditions exceptionally fast. This facilitates rapid spot checking measurements in low dewpoints.

Low maintenance due to innovative autocalibration

The DM70 is fitted with the Vaisala DRYCAP* Sensor. The sensor provides reliable and high-performance dewpoint measurement with revolutionary long-term stability. The patented autocalibration procedure detects on-line possible measurement inaccuracies and automatically corrects dry-end drift in the calibration curve. These advanced features provide a long calibration interval and low maintenance cost.

The meter is calibrated in the factory against internationally traceable standards and delivered with a calibration certificate. The DM70 can also be sent to a Vaisala Service Center for a traceable recalibration.

Easy-to-use user interface

The DM70 has a versatile and easy-touse, menu-based user interface and a clear graphical LCD display with datalogger function. It can also be used as a tool for reading the output of fixed

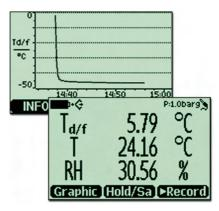
Features/Benefits

- Designed for industrial spot checking and field calibration
- Three models: accurate measurement ranges from -60 to +60 °C (-76 ... +140 °F)
- Vaisala DRYCAP[®] Sensor with patented autocalibration function
- Low maintenance need due to superior long-term stability
- Sensor withstands condensation
- Fast response, enhanced by Sensor Purge option
- Easy-to-use user interface
- Data can be logged and transferred to a PC via MI70 Link software
- · Compact, small and light
- NIST traceable (certificate included)

Vaisala dewpoint transmitters, like the DMT242, DMT142 and DMT340.

Various display variables

The DM70 displays one to three parameters at a time, either numerically or graphically. Several humidity units can be selected. In addition, the DM70 includes conversion from gas pressure dewpoint to ambient pressure dewpoint. An analog output is also available.



The graphical display helps the user to know when the dewpoint plateau is reached.

DM70 DEWPOINT

Portable Sampling System and Sampling Cells

MI70 Link PC connection

The DM70 has a MI70 Link Windows° software program. In combination with a USB connection cable it's an excellent tool for transferring logged and real time measurement data from the DM70 to a PC.

Lightweight construction

The DM70 is small and rugged, and therefore an ideal choice for demanding applications. The long or with the Vaisala DRYCAP * Sampling System DSS70A.

DSS70A portable sampling system

The DSS70A is designed to provide dewpoint sampling flexibility. For processes at atmospheric pressure, a battery powered pump is used to extract a gas sample. For pressurized processes up to 20 bar, the sample is measured at process pressure and then reduced to atmospheric pressure for venting or re-direction, bypassing the pump. In all cases, the sample gas passes through a filter to remove particulate contamination before measurement. Flow through the system is controlled and monitored with a needle valve and flow meter.

The DSS70A is easily connected to an appropriate sample point with tubing (typically 1/4" or 6 mm). The measured dewpoint must be below ambient temperature to avoid condensation in the system. Gas temperatures higher than +40 °C (+104 °F) should be cooled

with a short PTFE or stainless steel tube prior to entering the DSS70A.

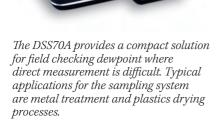
Sampling cells for pressurized processes

The DM70 can easily be connected to pressurized processes. In addition to direct pipeline installation, a variety of sampling cell options are available for gas sampling.

The DSC74 sampling cell is the recommended choice. It has a variety of connection adapters that allow several different ways of installation. The quick connector with a leak screw allows a very fast connection for compressed air lines. Additionally, two thread adapters are available for the inlet port.

The DSC74B is a two-pressure sampling cell, which enables measurements in both process and ambient pressure. This sampling cell is especially suitable for dewpoint measurements in ${\rm SF_6}$ gas with the DMP74C probe.

The DMT242SC is a basic sampling cell. The DMT242SC2 is a sampling cell supplied with welded Swagelok connectors for sampling in a 1/4" pipeline.



battery life provides convenient use in the field.

DM70 Accessories

The DM70 meter is suitable for direct dewpoint measurements in the process in a wide temperature and pressure range. For more demanding applications, the DM70 can be used with the Vaisala sampling cell adapters,

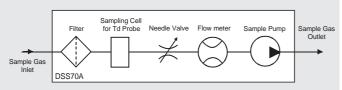


The sampling cells (from the left) DMT242SC2, DMT242SC and DSC74 can be used to connect the DM70 to sample gas flow. The DSC74B (right) is a two-pressure sampling cell that can be used for measurements in either pressurized or ambient pressure. The cooling/venting coil is included in the DSC74C sample cell, but is an option for all sampling cells.

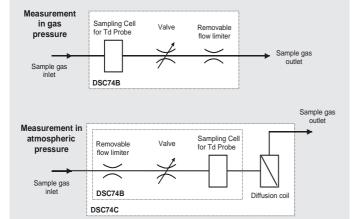


Technical Data

DSS70A Sampling System and DSC74B/C Sampling Cells



The DSS70A sampling system includes a filter to clean the dirty sample gas and a needle valve to control the sample flow rate with the flow meter. A sample pump is used to generate a sample flow from processes at ambient pressure.



The DSC74B sampling cell enables the measurement of the sampled gas either in gas pressure up to 10 bar or in atmospheric pressure depending on the gas inlet and outlet. The DSC74C is like the DSC74B but with an additional coil to avoid back diffusion, the effect of surrounding moisture, in dewpoint measurements in atmospheric pressure.

DM70 hand-held dewpoint meter (DMP74 probe + MI70 indicator)

General

Battery operation time	
continuous use	48 h typical at +20 °C (+68 °F)
data logging use	up to 30 days
Housing materials	ABS/PC blend
Storage temperature	-40+70 °C
Storage humidity	0100 %RH non-condensing
Total weight	750 g

Accessories

Connection cables for fixed Vaisala dewpoint transmitters	S
for DMT242 transmitter	27160ZZ
for DMT340 series	211339
for DMP248 transmitter	27159ZZ
for DMT142 transmitter	211917ZZ
USB cable for Mi70	219687
Analog output cable	27168ZZ
Windows [®] software, includes PC connection cable	MI70LINK
10 m (32.81 ft) extension cable for probe	213107SP

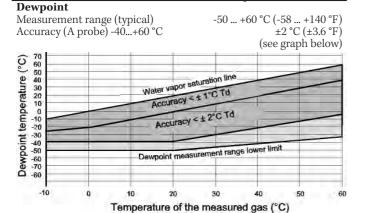
MI70 indicator

Indicator general		
Menu languages	English, Chinese, Spanish, Russian, French,	
	Japanese, German, Swedish, Finnish	
Display	LCD with backlight	
	Graphic trend display of any parameter	
	Character height up to 16 mm	
Probe inputs	1 or 2	
Power supply	Rechargeable NiMH battery pack with	
	AC-POWER or 4xAA size alkalines, type IEC LR6	
Analog output	01 VDC	
Output resolution	0.6 mV	
Data interface	RS232 (accessible only with MI70 Link software)	
Datalogging capacity	2700 points	
Alarm audible alarm	function	
Operating temperatu	are range -10+40 °C (+14+104 °F)	
Operating humidity	range non-condensing	
Housing classification	in IP54	
Weight	400 g	

DM70 DEWPOINT

Technical Data

DMP74 dewpoint probes Measured variables, DMP74A probe



Dewpoint accuracy vs. measurement conditions

Response time

flow rate 0.2 m/s, 1 bar pressure, +20 °C (+68 °F) 63% [90%] $0 \to -40 \, ^{\circ}\text{C T}_{d} (32 \to -40 \, ^{\circ}\text{F T}_{d})$ 20 s [120 s] $-40 \rightarrow 0 \, {}^{\circ}\text{C} \, \text{T}_{a}^{d} \, (-40 \rightarrow 32 \, {}^{\circ}\text{F} \, \text{T}_{a}^{d})$ 10 s [20 s] Dewpoint sensor Vaisala DRYCAP® 180S

Dewpoint converted to atmospheric pressure

Dewpoint range for converted Td (20 bar to 1 bar) with ±2 °C (±3.6 °F) accuracy -64 ... +60 °C (-83 ... +140 °F)

Temperature

Measurement range -10 ... +60 °C (+14 ... +140 °F) Accuracy at +20 °C (+68 °F) ±0.2 °C (±0.36 °F) Typical temperature dependence of electronics ±0.005 °C/°C (±0.005 °F/°F)

Temperature sensor Pt100 IEC751 1/3 class B

ppm volume and ppm weight concentration

Measurement range (typical) 40 ... 200 000 ppm Accuracy at $+20 \,^{\circ}\text{C} \, (+68 \,^{\circ}\text{F})$ $\pm (7.3 \text{ ppm} + 8.3\% \text{ of reading})$

Absolute humidity

0.5 ... 100 g/m3 Measurement range (typical) (0.2 ... 40 gr/ft3) \pm (0.2 g/m3 + 10% of reading Accuracy \pm (0.1 gr/ft3 + 10% of reading)

Mixing ratio

Measurement range (typical) 0.2 ... 100 g/kg (2 ... 700 gr/lbs) \pm (0.1 g/kg + 12% of reading Accuracy \pm (0.8 gr/lbs + 12% of reading)

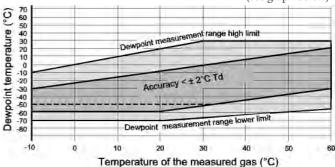
Relative humidity

0...100 %RH Measurement range Accuracy at +20 °Č (+68 °F) $\pm (0.025 \% RH + 17.5\% \text{ of reading})$ RH < 5% $\pm (0.8 \% RH + 2\% \text{ of reading})$ RH > 5%

Measured variables, DMP74B and DMP74C (for SF_s gas) probes

Dewpoint

-70 ... +30 °C (-94 ... +86 °F) Measurement range (typical) Accuracy (B and C probe) -60...+20 °C ±2 °C (±3.6 °F) (see graph below)



Dewpoint accuracy vs. measurement conditions

Dotted line:

For DMP74C the ± 2 °C accuracy range is limited to -50 °C T_d when used in SF6 gas.

Response time

flow rate 0.2 m/s, 1 bar pressure, +20 °C (+68 °F) 63% [90%] $0 \rightarrow -60 \text{ °C T}_d (32 \rightarrow -76 \text{ °F T}_d)$ $-60 \rightarrow 0 \text{ °C T}_d (-76 \rightarrow 32 \text{ °F T}_d)$ 50 s [340 s] 10 s [20 s] Vaisala DRYCAP® 180M Dewpoint sensor

Dewpoint converted to atmospheric pressure

Dewpoint range for converted Td (20 bar to 1 bar)

with ±2 °C (±3.6 °F) accuracy -80 ... +20 °C (-112 ... +68 °F)

Temperature

Measurement range -10 ... +60 °C (+14 ... +140 °F) ±0.2 °C (±0.36 °F) Accuracy at +20 °C (+68 °F) Typical temperature dependence

of electronics ±0.005 °C/°C (±0.005 °F/°F) Temperature sensor Pt100 IEC751 1/3 class B

ppm volume and ppm weight concentration

Measurement range (typical) 10 ... 40 000 ppm Accuracy at +20 °C (+68 °F)

< 40 ppm $\pm (0.5 \text{ ppm} + 25.4\% \text{ of reading})$ > 40 ppm $\pm (7.3 \text{ ppm} + 8.3\% \text{ of reading})$

Measurement environment, all probe models

Temperature -10 ... +60 °C (+14 ... +140 °F) Pressure DMP74A 0 ... 20 bar_a (0 ... 290 psia) DMP74B 0 ... 20 bar (0 ... 290 psia) DMP74C 0 ... 10 bar^a (0 ... 150 psia) Sample flow rate no effect for measurement accuracy

General, all probe models

Measured gases non-corrosive gases Probe material (wetted parts) Stainless steel (AISI 316L) Sintered filter (AISI 316L) Sensor protection partno: HM47280 G1/2" ISO228-1 thread Mechanical connection with bonded seal ring (U-seal) Housing classification IP65 (NEMA 4) Weight 350 g



Technical Data and Dimensions

Sampling cells technical data

sampling cell for pressurized gases pressure limit 1 MPa (10 bar, 145 psig) DSC74B two pressure sampling cell pressure limit 1 MPa (10 bar_g, 145 psig) DSC74C DSC74B with DMCOIL cooling/venting coil DMCOIL cooling/venting coil sampling cell DMT242SC pressure limit 10 MPa (100 bar_g, 1450 psig) sampling cell with Swagelok connectors DMT242SC2 pressure limit 4 MPa (40 bar_s, 580 psig) Material for all sampling cells stainless steel AISI316

DSS70A sampling system Operating conditions

pump disconnected

Operating gases air, N, and other non-toxic, inert gases -70 °C ... T_{amb} (-76 °F ... T_{amb}) 1/4" Swagelok Dewpoint range Inlet/outlet connection Operating temperature 0 ... +40 °C (32 ... +104 °F) ambient temperature process gas temperature with PTFE tube at +20 °C (+68 °F) max. +200 °C (+392 °F) with stainless steel tube specification according to stainless steel tube specification +40 °C (+104 °F) maximum gas temperature at inlet Operating pressure with pump 0.6 ... 1.2 bar_a (8.7 ... 17.4 psia)

General

Weight

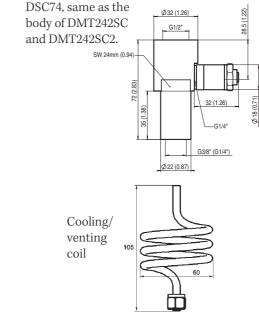
 $\begin{array}{ccc} \text{Battery operation time for pump} & 8 \text{ h continuous use} \\ & \text{battery can be recharged using DM70 charger} \\ \text{Filter} & 7 \text{ mm inline filter cartridge } 1/4" \text{Swagelok SS-4F-7} \\ & \text{(spare part order no. 210801)} \\ \text{Materials} & \text{Stainless steel} \\ \text{wetted parts} & \text{Stainless steel} \\ \text{carrying case} & \text{ABS plastic} \\ \text{Case size (W x D x H)} & 430 \text{ x } 330 \text{ x } 100 \text{ mm} \\ \end{array}$

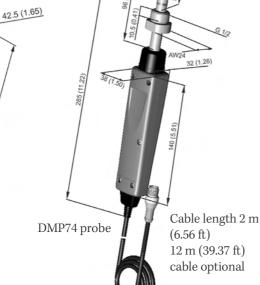
Electromagnetic compatibility

Complies with EMC standard EN61326-1, Electrical equipment for measurement, control and laboratory use - EMC requirements; Generic Environment.

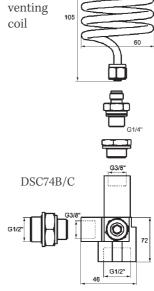
Dimensions

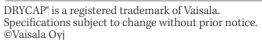
Dimensions in mm (inches)





0 ... 20 bar (0 ... 290 psia)







5.5 kg (12 lbs)



MI70 indicator

OW)

