ASYC IV



The 1st multimeters with graphical color screens



























ERGONOMICS AND STRENGTHS

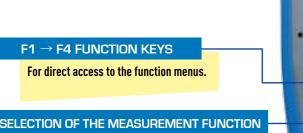
deal for both portable and benchtop use, the ASYC IV multimeters are simple and intuitive to use. Accessible directly, the different measurements are indicated explicitly by pictograms on the electronic switch. The display can be used to view the measurement results either as numeric values or as graphs showing the trend over time. Recorded measurements can be displayed as a trace, with the possibility of positioning cursors and zooming on part of the recorded curve.

0.3xc, 30 dats

Help in French and English is integrated into the instrument and provides information about the measurements in progress. USB communication is provided for transferring data to a PC, for recording and for programming with the LV/LW drivers. The instrument's firmware can be upgraded by connecting to a PC and then accessing the website.

SECURE TERMINAL STRIP

Audible alert when the cables are connected to the wrong inputs and automatic recognition of the function.



DISPLAY WITH LARGE DIGITS

Multiple parameters and 3 levels of backlighting which varies automatically according to the ambient lighting for better visibility and more comfortable reading.

By means of a function key which then lights up to remind you for intuitive configuration.

IP 67 MOULDED CASING

For excellent handling.

- The ASYC IV models can be powered by normal batteries, rechargeable batteries or the mains supply.
- The battery-powered ASYC IV models offer a battery life of up to 400 hrs for easier use in the field.
- To optimize the ASYC IV's consumption, the standby mode can be activated and the internal accelerometer allows you to wake up the instrument simply by touching its keyboard.



A magnetic suspension system is available as an option for simple installation and viewing while freeing your hands for other tasks.



Magnetized soft case suitable for the Multifix

APPLICATIONS 4

he ASYC IV multimeters are ideal for many applications in industry, telecommunications and defense. Their multiple functions make them easy to use for electrical and electronics maintenance, as well as machine maintenance. In electronics, the ASYC IV models can be used both for wiring tests on computer or medical equipment and for component testing.


In industry, they can be used for the applications encountered in departments dealing with automatic control systems and processes in a wide variety of sectors: food, plastics, concrete, metal, paper, wood, oil, nuclear, etc.

The ASYC IV models are also useful for the maintenance of many industrial machines: numerical control, motors, generators, etc. Their versatility makes them ideal for the needs of expert electrical installers and professionals in the transport and energy sectors.

The high-performance, accessible and ergonomic ASYC IV multimeters also have a key role to play in education and research.



For metrology..



... or After-Sales Service



Measurements on electrical cabinets

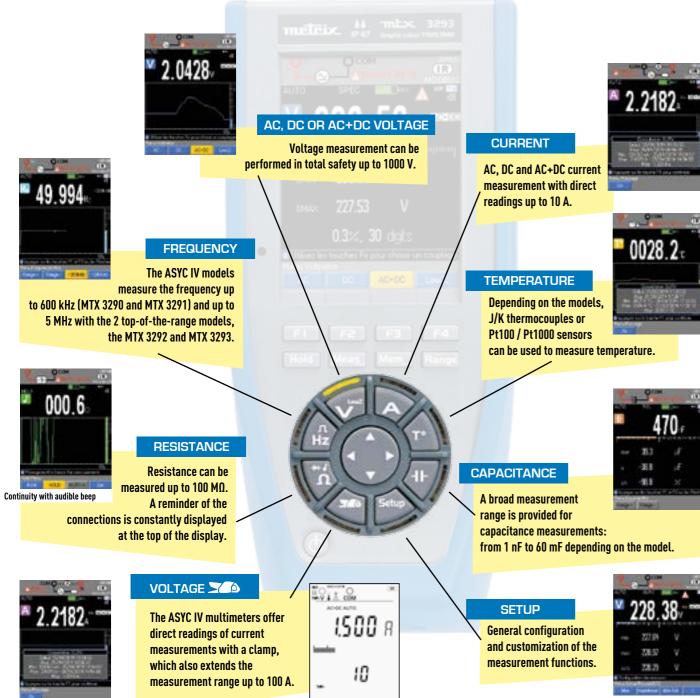


MEASUREMENTS

FUNCTIONS H K J 4 S 7 S 1/4

MEASUREMENTS

The TRMS measurements of AC voltages and currents are also accurate on non-linear signals.



The mV/A or A/A ratio can be set on the MTX 3292/3293. Fixed mV/A ratio on the MTX 3290/3291

Recording

Depending on the model, ASYC IV multimeters can record up to 6500 values. The simplified parameter settings concern the number of measurements, the recording interval (1 s to 24 h), the duration and the storage capacity.



CONTROL OF MEASUREMENT WITH THE SURV AND PEAK FUNCTIONS

The capture of time/date-stamped minimum / maximum / average and PEAK values makes it possible to record the transient values and variations automatically. This function enables effective detection of a signal's variations or anomalies.

228.39

RECORDING OF 6,500 MEASUREMENTS IN THE MULTIMETER'S MEMORY

Main value + secondary values with graphical trace.



MEASUREMENT WITH CURRENT CLAMP

Depending on the model, users can integrate the transformation ratio for direct readings of the current value, whether the clamp is equipped with a V or A output.

ACCURATE MEASUREMENTS, INCLUDING ON VARIABLE SPEED DRIVES

A 300 Hz low-pass filter ensures accurate voltage and frequency measurements on the drive units of PWM variable-speed motors.

MATH FUNCTION

RELATIVE VALUES FOR

GREATER PRECISION

as absolute and relative

reference measured.

The REL relative mode can be

used to express measurements

differences with regard to the

This function is adapted for the measurement of any physical quantity by appropriate unit conversion and offers direct readings (Ax+B).





FLEXIBILITY

The RANGE function allows you to select the most suitable measurement range for the measurements in progress, either automatically or manually.

Hz FUNCTIONS

Frequency can be measured up to 5 MHz. This function can be used in addition to +/- duty cycle measurement to analyse the active or inactive intervals of switching signals or logic signals. PW+/- pulse width measurement allows you to check electronic fuel injection systems and switching power supplies.

Communication

The ASYC IV models are equipped with a universal communication mode based on the SCPI standard, via USB or Bluetooth. The SX-DMM software provides a simple and effective way of viewing, processing and analysing the data, while also allowing real-time processing of the data on a PC, upgrading of the instrument and even calibration with new functions: automatic clock adjustment. It is also possible to display the available storage capacity.

USER-FRIENDLY AND TIME-SAVING

The "user/basic" function saves the preferred settings when the instrument is powered down, on the basis of the user's preferences, so it is no longer necessary to repeat the settings!







MTX 3290 & MTX 3291

These portable multimeters with digital display allowing direct measurement of the main electrical quantities benefit from an innovative design making them compact, rugged, leakproof and comfortable to grip.

You can use these training multimeters in total safety in electrical engineering and electronics. The design of these 2 easy-to-use models is based on the principle of "1 key, 1 function". The dynamic recording functions (time/date-stamped Min, Max and AVG) are just as simple. Monitoring of voltage and current peaks enables you to capture all the faults very easily.

Simple multimeters

- Easy-to-read 70 x 52 mm LCD screen
- Contextual reminder of connection on the screen
- Current autoranging, single terminal up to 10 A
- Secondary measurements in addition to the main measurement to facilitate analysis
- Surveillance of the MIN/MAX and AVG data with relative time/ date-stamping and of voltage and current peaks
- SX-DMM software for real-time processing of the data on a PC (MTX 3291)

And much more...

- IP67 protection against water projection and dust ideal for outdoor conditions
- Powered by 4 standard AA batteries or 4 Ni-MH batteries rechargeable with an HX0051B external module (option)
- Operation for up to 400 hrs on batteries



MTX 3291

MTX 3290



Туре	Digital display		
Models	MTX3290	MTX3291	
Display	digital monochrome 70 x 52 mm	backlit digital monochrome 70 x 52 mm	
No. of counts	6,000 cts	60,000 cts	
Power supply	4 x R6 batteries or 4 rechargeable batteries (external charger)		
Communication	-	IR/USB	

Relative measurements

USB communication / Bluetooth

MATH function

CAT III / CAT IV

3-year warranty

Recording

Communication	Storage of up to 6500 measurements Simplified setting of the number of measurement duration and storage capacity				
		MTX 32	90 MTX 32	91 MTX 329	92 MTX 3293
Display resolution	n (counts)	6 k	60 k	100 k	100 k
VAC/DC/AC+DC	2	•	•	•	•
VLowZ		•	•	•	•
IAC / I DC		•	•	•	•
IAC+DC		•	•	•	•
IAC/DC direct re	ading	•	•	•	•
Resistance		•	•	•	•
Capacitance		•	•	•	•
Frequency meter	•	•	•	•	•
Audible continuit	y / Diode test	•/•	•/•	•/•	•/•
Temperature wit	h K TC / Pt100	-/•	-/•	•/•	•/•
dBm (/R) / dB (/	Vref)	-1-	•/-	•/•	•/•
Resistive power		-	•	•	•
Duty cycle / Pulse width / Pulse counting		-1-1-	• • -	•/•/•	•/•/•
HOLD / Auto- HC	DLD	•/•	•/•	•/•	•/•
Min / Max / Avg		•/•/	•/•/•	•/•/•	•/•/•
Peak+ / Peak- /	CF	• •	• • -	•/•/•	•/•/•

600 V / -

1000 V / 600 V

MTX 3292 & MTX 3293

These portable multimeters with graphical color display allow direct measurement of the main electrical quantities and show the trends instantaneously. They benefit from an innovative design making them compact, rugged, leakproof and comfortable to grip. Their strengths lie in the product HMI, the advanced measurement functions and the help provided when measuring.

High-performance graphical multimeters...

- Easy-to-read 320 x 240-pixel colour matrix screen with black background
- Graphical display of the trends on a summary screen
- Trace, cursors and zoom on recordings

1,000

• / • (option)

1000 V / 600 V

6,500

• / • (option)

1000 V / 600 V

• Recording of 10 sequences

Dynamic loggers

nts. interval.

- Internal storage of measurement 10 sequences
- Interactive zoom function on the recordings
- A simple surveillance mode displaying the time/date-stamped MIN/MAX and AVG values

... And much more!

- Contextual reminder of the connections
- Normal USB communication or Bluetooth available as an option
- IP67 protection against water projections and dust, ideal for outdoor conditions
- Ni-MH AA rechargeable battery, the best solution in terms of quality and price
- Operation for up to 100 hrs on batteries with management of the battery charge level
- No time-wasting: the instrument operates while charging

Туре	Graphical			
Models	MTX 3292	MTX 3293		
Display	Graphical colour (70 x 52 mm)			
Keypad	7 function keys + setup			
Power supply	4 x R6 batteries or 4 rechargeable batteries (internal charger)			
Communication	IR/USB (Bluetooth as an option)			
Storage	1,000 measurements	6,500 measurements		





	MTX 3290	MTX 3291*	MTX 3292	MTX 3293
DC, AC and AC+DC voltages	60 mV to 1,000 V		100 mV to 1,000 V	
DC accuracy	0.3 %	0.05 %	0.03 %	0.02 %
AC and AC+DC bandwidth	20 kHz	100 kHz	100 kHz	200 kHz
DC, AC and AC+DC current	600 µA to 10 A	/20 A (30 s max)*	1000 μA to 10 A /	20 A (30 s max)
DC accuracy	0.1	08 %	0.01 %	
Frequency	60 Hz t	o 600 kHz	10 Hz to 5 MHz	
Resistance	600 Ω	to 60 MΩ	100 Ω to 100 MΩ	
Audible continuity	600 Ω SIGNAL < 30 Ω ±5 Ω < 5 V		1000 Ω SIGNAL < 20 Ω < 3,5 V	
Diode test	3 V with 1 mV resolution		Diode 0 -2.6 V < 1 mA + Zener Diode or LED 0-20 V < 11 mA	
Capacitance	6 nF to 60 mF 1 nF to 10 mF		10 mF	
Temperature PT100/1000	-200 °C to 800 °C			
Temperature TK/TJ	-		-40 to +1,200 °C	
OTHER FUNCTIONS				
Surveillance	Time/date-stamped MAX/MIN /AVC	G or PEAK ±, on all the main positions	SURV time/date-stamped MAX/MIN /AV	G or PEAK ±, on all the main positions
REL	REL relative value + measured reference value on secondary display*		Relative value REF-delta unit or on 3 displays + main measurement	
PWM filter	41	th-order 300 Hz low-pass filter for measuring o	n variable speed drives of asynchronous moto	rs
V-output clamp function for direct reading	Integration of the ratio: 1/1 ,1/10,1/100,1/1000 mV/A Parameterizable Ax ratio		ble Ax ratio	
Secondary functions or measurements	dBm and VA resistive power, +/- duty cycle, and pulse width*		3 measurements + main measurement	
SPEC	-		Display of measurement tolerance: Smin, Smax	
GRAPH	- Trends of main measurements < 60 s + Zoom + Curso		nts < 60 s + Zoom + Cursor	
Central zero	Selectable or automatic* bargraph for VDC and IDC Automatic t		Automatic tre	nd bargraph
Measurement storage	- 1,000		6,500	
GENERAL SPECIFICATIONS				
Type of display	LCD with backlighting* and digits 14 mm high – Double 60,000* or 6,000-count display		Colour graphical display (70 x 52) with backlighting on 4 100,000-count displays	
PC interfaces	•	USB optical connector & SX-DMM software	USB optical connector or Bluetooth (option)– SX-DMM software	
Power supply	4 x AA batteries or Ni-MH batteries		Charger or 4 x AA batteries or Ni-MH batteries	
Safety / EMC	Safety as per IEC 61010-1 1,000 V-CAT III/600 V CAT IV* or 600 V CAT III /300 V CAT IV Safety as per IEC 61010-2-033		Safety as per IEC 61010-1 1,000 V-CAT III /600 V CAT IV Safety as per IEC 61010-2-033	
Environment	Storage -20 °C to +70 °C - Operation -10 °C to +55 °C Storage: -20 °C to +70 °C - Operation: 0 °C to +40 °			Operation: 0 °C to +40 °C
Mechanical specifications	Dimensions (L x P x H): 196 x 90 x 47.1 mm – Weight: 570 g			
Warranty	3 years			

Ships With:

- MTX 3290 delivered with 4 x 1.5 V alkaline batteries, 1 red straight/straight lead 1.5 m long, 1 black straight/straight lead 1.5 m long, 1 red CAT IV 1 kV test probe, 1 user manual on CD and 1 start-up guide on paper.
- MTX 3291 delivered with 4 x 1.5 V alkaline batteries, 1 red straight/straight lead 1.5 m long, 1 black straight/straight lead 1.5 m long, 1 red CAT IV 1 kV test probe, 1 user manual on CD and 1 start-up guide on paper plus 1 bag, 1 USB cable with SCPI remote programming manual and SX-DMM software.
- MTX 3292 and MTX 3293 delivered with 1 bag, 4 NiMH 2,400 mAH 1.5 V rechargeable batteries, 1 charger, 1 red straight/straight lead 1.5 m long, 1 black straight/straight lead 1.5 m long, 1 red CAT IV 1 kV test probe, 1 black CAT IV 1 kV test probe, 1 optical USB cable + SX-DMM software, 1 user manual on CD and 1 SCPI remote programming manual and 1 start-up guide on paper.

REFERENCES

OPTIONS

1 MTX 3290 multimeterCat. #	2154.01	MTX329X graphical color calibration software	9B
1 MTX 3291 multimeterCat. #	2154.02	MTX digital DMM transport kit) 6
1 MTX 3292 multimeterCat. #	2154.03	Graphical color DMM transport kit	2C
1 MTX 3293 multimeterCat. #	2154.04	MTX 3290 / 3291 calibration software	70
1 MTX 3292 multimeter - Bluetooth versionCat. #	2154.05	Kit of 4 external NiMH rechargeable batteries	В
1 MTX 3293 multimeter - Bluetooth versionCat. #	2154.06	MTX 328X and MTX 329X external battery charger (4 batteries incl.) HX005	3B





FRANCE

Chauvin Arnoux 190, rue Championnet 75876 PARIS Cedex 18 Tel: +33 1 44 85 44 38 Fax: +33 1 46 27 95 59 export@chauvin-arnoux.fr www.chauvin-arnoux.fr



USA AEMC Instruments d.b.a. Chauvin Arnoux, Inc.

15 Faraday Drive Dover, NH 03820 Tel: (603) 749-6434 Fax: (603) 742-2346 sales@aemc.com www.aemc.com

