# Revolution.



## **Artificial Intelligence.**

Thanks to the creation of App HTanalysis it is possible to interface HT last generation instruments with tablets and smartphones. **HTanalysis** is a professional software allowing to display and look at measurements or recordings on your devices then sharing them on HTCloud database.

HTanalysis permits to create professional reports complete with pictures, texts, video and voice notes. Interfacing the instrument with your device's display you can look at a fast and detailed tracking of the recorded quantities on touch-screen.

### PQA820

- It enables you to display recordings of voltage, current, power, harmonics, THD%, cosphi and frequency.
- It enables you to display all waveforms, vector diagrams and harmonics instantly.
- It enables you to store all recordings into HTCloud database sharing them through mail as well.

### MACROTEST G1&G2

It enables you to create reports complete with pictures, videos, text and voice notes, store them into HTCloud database and share them through mails.





# Share. Whenever, whatever and wherever.

Install App HTanalysis to avail yourself of **HTCloud** database and **share** measurement results and recordings with your colleagues **from any place on the planet**.





MACROTEST G1&G2

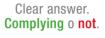
I'm pure technology.

Touch me, please.











Save time! You will take half time!



Color Touch Screen with icon intuitive graphics







Power measurement



App HTanalysis for iOS™ and Android™



Share. Whenever. whatever and wherever\*



You can enter voice notes, text notes and pictures\*



100% "Made in Italy" technology and quality

- One instrument for all electrical safety tests according to IEC/EN61557-1.
- Earth resistance with 2- or 3-pole volt-ampere method in TT, TN and IT systems, non-trip earth loop impedance measurement.
- Measurement of electrical parameters in single phase installations (V, A, W, VAR, VA, PF)

- **Continuity** measurement of protective conductors.
- Soil resistivity.
- **Insulation resistance** measurement.
- **Stackless earth ground resistance measurement** with T2100 (optional).

<sup>\*</sup> Using HTanalysis App for iOS™ or Android™ on Tablet or Smartphone. The App can be downloaded for free on AppStore™ or Playstore™

<sup>\*\*</sup> Optional accessory RCDX10 for testing industrial RCDs up to 10A.

## **Earth Ground Resistance**

The **Macrotest Series** easily measures **earth ground** (2 and 3 Point Method) and **soil resistivity** (4 Point Method) with an easy to understand **graphical user interface** and **color touchscreen**.

The meter can **store** internally **up to 999 measurements**. The included software enables **easy data transfer to a computer, tablet** or **phone** via **built-in Wi-Fi** or **USB** connection where it can be archived or used to **generate reports**.

The **HTAnalysis application** allows users, in **real time**, to **view**, **analyze**, **upload** and **share measurements** on the **HT Cloud**. This is a **free app** that is available to all.

The Macrotest Series provides a complete set of easy to use measurements.

The Macrotest Series utilizes the **three point test** (fall of potential), which measures **earth ground resistance** as required by **equipment manufacturer specifications** and as mandated by **national code requirements** for proper grounding. The **two point test** is used to test **grounding wires resistance** and **connection points resistance** between ground system elements (i.e. wires and electrodes). The tester can also be used to **test soils** for a **new ground system design** with the 4-point.

### More than one earth.

In addition to volt ampere method other testing modes can be adopted as follows:

- Stackless earth ground resistance measurement with T2100 (optional) MacrotestG3 adopts an innovative method for earth resistance measurement eliminating the worry of finding a place for auxiliary earth rods. Earth resistance measurement will be easier thanks to an algorithm HTEarth storing all measurements effected with clamp T2100 and calculating earth resistance value without disconnecting rods.
  - Soil resistivity

It measures soil resistivity (P) with 4-pole Wenner method.



Earth resistance measurement by Volt-ampere method







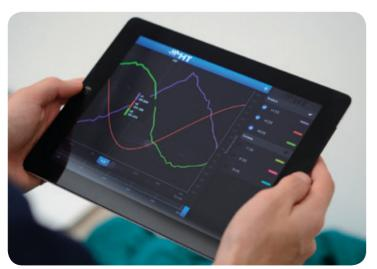
Measurement with clamp T2100



# Power and Load Analysis

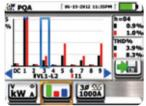
- > Single Phase and Three Phase balanced systems
- > Voltage,Current and frequency measurement
- Active power, reactive power and apparent power measurement
- > Cosphi, power factor measurement
- > THD% and Harmonics analysis up to 25th







Power Analysis



Harmonics Analysis up to 25th



### Insulation resistance

- AUTO function
- Rapid setting of **limit values** and **test voltages through virtual keyboard**.
- Setting of Timer for the test
- Test voltage 50, 100, 250, 500, 1000 VDC

## Continuity of protection conductors with 200mA

- · Calibration of measuring cables
- Rapid setting of limit values through virtual keyboard.
- Setting of Timer for the test

## **Evolution of saving.**

- · Virtual keyboard to enter comments.
- Saving on file structure.
- New detailed reports with TopView software.

## HTanalysis<sup>™</sup> and HTCloud<sup>™</sup>

App HTanalysis will change your working concept.

During testing you can:

- Dictate comments orally
- · Associate a picture or a video to each measurement
- Review and customize your measurements


HTCloud will enable you to share your measurements with everybody.



Selection of test voltage and minimum limit value



Selection of AUTO or TIMER measuring mode



Insulation measurement outcome



Negative outcome



Selection of maximum resistance value



Selection of AUTO or TIMER measuring mode



Saving with file tree



Entering comments on measurements



Transfer of data to PC by TopView software







## **Cross** references

Functions	MACROTEST G1	MACROTEST G2	
Insulation with 1000VDC test voltage		•	
Insulation with 500VDC test voltage		•	
Insulation with 250VDC test voltage		•	
Insulation with 50, 100VDC test voltage		•	
Continuity of earth conductors with 200mA	•	•	
Earth resistance with 2-pole and 3-pole	•	•	
Earth resistance with ring mode	• **	• **	
Ground resistivity with 4-pole	•	•	
Measurement of electrical parameters (V, A, W, VAR, VA, PF)	• 1	• 1	
Harmonic analysis up to 25th order and THD% calculation	• (25th) <sup>1</sup>	• (25th) <sup>1</sup>	
Help on line	•	•	
Internal memory to save measures	•	•	
Optical/USB port for PC connection	•	•	
Built-in WiFi communication interface	•	•	
Hard carrying case	Optional	Optional	







## **Tech** specs

### Continuity with 200mA

Measuring range:  $0.01\Omega \div 99.9\Omega$ Accuracy:  $\pm (5.0\% \text{ reading} + 3 \text{ digits})$ Test current:  $> 200\text{mA} \text{ (R} \le 2\Omega)$ Open circuit voltage:  $4\text{V} \le \text{V}_0 \le 12\text{V}$ 

### Insulation resistance

Test voltage: 50, 100, 250, 500, 1000VDC Measuring range:  $0.01 \text{M}\Omega \div 99.9 \text{M}\Omega$  (50V)  $0.01 \text{M}\Omega \div 199.9 \text{M}\Omega$  (100V)  $0.01 \text{M}\Omega \div 499 \text{M}\Omega$  (250V)  $0.01 \text{M}\Omega \div 999 \text{M}\Omega$  (500V)  $0.01 \text{M}\Omega \div 1999 \text{M}\Omega$  (1000V)

Basic accuracy:  $\pm (2.0\% \text{ reading} + 2 \text{ digits})$ Test current: > 1mA on  $1\text{k}\Omega$  x Vnom (50,100, 250, 1kV)

> 2.2mA on 230kΩ @ 500V

Short circuit current: <6.0mA for each test voltage

### Line/Loop Impedance (L-L, L-N, L-PE)

Measuring range:  $0.01\Omega \div 199.9\Omega$ 

Resolution:  $0.01\Omega$  min  $(0.1m\Omega$  with optional accessory IMP57)

Accuracy:  $\pm (5.0\% \text{ reading} + 3 \text{ digits})$ 

Test voltage: 100÷265V (L-N) / 100÷460V (L-L), 50/60Hz Maximum test current: 5.81A (@265V); 10.10A (@457V)

Selectable MCB protections: curves B, C, D, K Selectable fuse protections: type aM and gG

Insulating material (test I2t): PVC, butyl rubber, EPR, XLPE

### Earth resistance and ground resistivity

Measuring range R:  $0.01\Omega \div 49.99$ kΩ Measuring range:  $\rho$  0.60Ωm $\div 3.14$ MΩm Accuracy:  $\pm (5.0$ %reading + 3digits) Test current: 10mA, 77.5Hz Open circuit voltage: <20Vrms

## Measurement of environmental parameters (with optional probes)

Air temperature (°C/°F):  $-20.0 \div 60.0$  °C /  $-4.0 \div 140.0$  °F Relative humidity:  $0\% \div 100\%$ RH

Illuminance (Lux): 0.001lux ÷ 20klux Accuracy: ±(2.0% reading + 2 digits)

### Measurement of main parameters and harmonics (PQA)

	AC TRMS Voltage	
Range (V)	Resolution (V)	Accuracy
15.0÷459.9	0.1 V	$\pm$ (1.0%rdg + 1dgt)

Allowed crest factor ≤ 1,5 • Frequency 42.5 ÷ 69.0 Hz

	Frequency	
Range (Hz)	Resolution (V)	Accuracy
42.5÷69.0	0.01 V	$\pm$ (2.0%rdg + 2dgt)

Allowed voltage: 15.0 ÷ 459.9V • Allowed current: 5%FS clamp ÷ FS clamp

AC TRMS Current			
FS clamp	Range (A)	Resolution (A)	Accuracy
≤10A	5% FS ÷ 9.99	0.01	1ph (1 00/rda ) 2dat\
10A ≤ FS ≤ 200	5% FS ÷ 199.9	0.1	1ph: $\pm$ (1.0%rdg + 3dgt) 3ph: $\pm$ (2.0%rdg + 5dgt)
200A ≤ FS ≤ 3000	5% FS ÷ 2999	1	Jpπ. ±(∠.∪ /arug + Jugt)

Range:  $5 \div 999.9 \text{ mV} \cdot \text{Values under } 5\text{mV}$  are zeroed  $\cdot$  Allowed crest factor  $\leq 3 \cdot \text{Frequency}$ :  $42.5 \div 69.0 \text{ Hz}$ 

## Active Power (© 230V in 1Ph systems, 400V in 3 Ph systems, cosphi=1, f=50.0Hz)

FS clamp	Range (kW)	Resolution (kW)	Accuracy
≤10A	$0.000 \div 9.999$	0.001	
10A ≤ FS ≤ 200	$0.00 \div 999.99$	0.01	1ph: $\pm$ (2.0%rdg + 5dgt)
200A ≤ FS ≤ 1000	0.0 ÷ 999.9	0.1	$3ph: \pm (2.5\%rdg + 8dgt)$
1000A ≤ FS ≤ 3000	0 ÷ 999.9	1	

## Reactive Power (@ 230V in 1Ph systems, 400V in 3 Ph systems, cosphi=0, f=50.0Hz)

FS clamp	Range (kVAr)	Resolution (kVAr)	Accuracy
≤10A	$0.000 \div 9.999$	0.001	
10A ≤ FS ≤ 200	$0.00 \div 999.99$	0.01	1ph: $\pm$ (2.0%rdg + 7dgt)
200A ≤ FS ≤ 1000	$0.0 \div 999.9$	0.1	3ph: $\pm$ (3.0%rdg + 8dgt)
1000A < FS < 3000	0 ÷ 999.9	1	

## Power Factor (@ 230V in 1Ph systems, 400V in 3 Ph systems, f=50.0Hz)

Range	Resolution	Accuracy
0.70 4.00 0.70	0.04	$\pm (4.0\% \text{rdg} + 10 \text{dgt}) \text{ if } I \le 10\% \text{ FS}$
0.70c÷1.00÷0.70i	0.01	+(1.0%rda + 7dat) if L>10% ES

# Power Factor (@ 230V in 1Ph systems, 400V in 3 Ph systems, f=50.0Hz) Range Resolution Accuracy $\pm (4.0\%\text{rdg} + 10\text{dgt})$ if $1 \le 10\%$ FS $\pm (1.0\%\text{rdg} + 7\text{dgt})$ if 1 > 10% FS

Voltage Harmonics (@ 230V in 1Ph systems, 400V in 3 Ph systems, f=50.0Hz)			
Range (%)	Resolution (%)	Order	Accuracy
0.1÷100.0	0.1	01÷25	$\pm$ (5.0%rdg + 5dgt)

Frequency of fundamental: 42.5 ÷ 69 Hz, DC accuracy not declared.

	Current Harmo	nics (f=50Hz	z)
Range (%)	Resolution (%)	Order	Accuracy
		01÷9	$\pm$ (5.0%rdg + 5dgt)
$0.1 \div 100.0$	0.1	10÷17	$\pm$ (10.0%rdg + 5dgt)
		18÷25	$\pm$ (15.0%rdg + 10dgt)

## **General** specifications

Power supply	6x1.2V rechargeable type AA NiMH
	or 6x1.5V type AA alkaline
Battery life	> 550 test (alKaline)
Display	320x240 resistive color LCD with touch screen
Memory	999 locations, 3 marker levels
PC interface	optical/USB and Wi-Fi (with optional accessory C2013)
Dimensions (L x D x H)	225 x 165 x 75 mm / 8.8 x 6.5 x 2.9 in
Weight (including batteries)	1.2 kg / 2.5 lb
0 ( )	IEO/ENG1010 1 de dels la coletica
Safety	IEC/EN61010-1, double insulation
Pollution degree	2
,	
Pollution degree	2
Pollution degree Mechanical protection	2 CAT III 240V, max 415V among inputs
Pollution degree Mechanical protection Reference standards	2 CAT III 240V, max 415V among inputs IEC/EN61557-1-2-3-4-5-6-7
Pollution degree Mechanical protection Reference standards Working temperature	2 CAT III 240V, max 415V among inputs IEC/EN61557-1-2-3-4-5-6-7 0°÷ 40°C / 32°÷104°F
Pollution degree Mechanical protection Reference standards Working temperature Working humidity	2 CAT III 240V, max 415V among inputs IEC/EN61557-1-2-3-4-5-6-7 0° ÷ 40°C / 32° ÷ 104°F <80%RH









## **Standard** accessories

- C2033X 3-banana to Shuko plug cable
- KITGSC5 Kit including 4 cables, 4 alligator clips and 2 test leads
- KITTERRNE Soft carrying bag containing 4 cables and 4 earth rods
- PT400 Stylus
- BORSA2051 Soft carrying bag
- TOPVIEW2006 PC software and optical-to-USB connection cable C2006
- YABAT0003000 Rechargeable NiMH battery 1.2V, AA, 6 pcs
- · Quick user's guide
- User's manual on CD-ROM
- Calibration certificate ISO9000

## Optional accessories

• HT96U	Transducer for AC currents (including leakage current) $0 \div 1, 0 \div 100, 0 \div 1000A$ AC
• T2100	Earth ground clamp transducer
• PR400	Remote switch probe
• SP-0400	Free hands kit
• 606-IFCN	Magnetic adapter for connection to screw heads















# Power analysis and energy saving evolve. In one finger.



383 parameters recorded simultaneously



Suitable to any environment



Self-powered





Wi-Fi and USB



HTanalysis App for iOS<sup>™</sup> and Android<sup>™</sup>



Share.
Any style,
place and time\*



Multimedia notes



100%
"Made in Italy"
technology
and quality

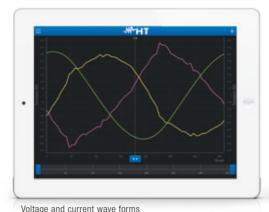
- > Turn your smartphone or tablet into the most advanced power and energy consumption analyzer in the world.
- 3 system types: Single-phase, 3-wire Three-phase, 4-wire Three-phase.
- > Easy to set up directly from Smartphone or Tablet.
- **Technology and straightforwardness.** Immediate display of all recordings and simple analysis thanks to rapid gestures and detailed zoom on all quantities.
  - \* Using HTanalysis App for iOS™ or Android™ on Tablet or Smartphone. The App can be downloaded for free on AppStore™ or Playstore™

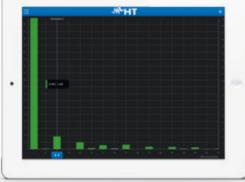
- **Real Time**. Instant display of all wave forms, harmonics, vector diagrams and summary function for a prompt reading of the most important parameters.
- **Energy saving**. Discover absorption capacity of all your equipment with one click and save energy.
- 383 parameters which can be displayed simultaneously.
- **Jump function**. Relation between time and frequency domains or between power and energy consumed available instantly.

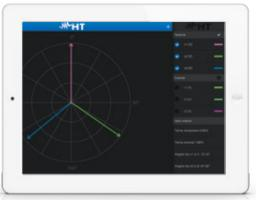


## Live. Real time analysis.

Using Wi-Fi connection you can display wave forms, vector diagrams, harmonics and all electrical parameters for each phase on your tablet/smartphone/PC.







and voltage harmonics

Voltage and current vector diagram



## Zoom, Zoom, Zoom! Enlarge, jump, analyze. Two fingers needed.

**PQA820** helps to dispel the myth that recording analysis is quite complex. **App HTanalysis** makes it simple and clear.

Using **ZOOM** Functions you can thoroughly display all the recorded quantities. **JUMP** Function permits to display harmonics in any recording step just by clicking on the quantity.

## Unstoppable.

### UNLIMITED battery life.

**PQA820** gets self-powered during measurement recordings. This features eliminates all problems related to limited life of standard batteries so avoiding employment of external power supplies.





Zoom on voltage and current drop



1. Click on arrow close to the value under test.

2. Go to real time harmonic values.

HTanalysys App can be downloaded for free on AppStore™ or Playstore™

## We see everything.

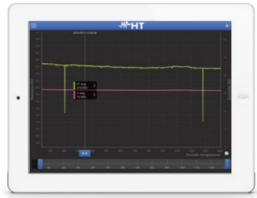
PQA820 is capable of recording 383 parameters simultaneously on THREE-PHASE and SINGLE-PHASE 3 or 4 Wire systems. Thanks to softwares TopView and HTAnalysis (App for tablet and smartphone) you can display the tracking of all the recorded quantities, which can be selected from menu such as: voltages, currents, frequencies and powers, THD%, harmonics up to 49th, cosphi and voltage breaks. Trouble-shooting and pre-emptive service have never been achieved so easily and immediately.

## IP65. Rain doesn't scare us.

**PQA820** is not afraid of the weather. Thanks to its heavy-duty and waterproof case the instrument is well protected and can be used in any environment.

## We work, you save up.

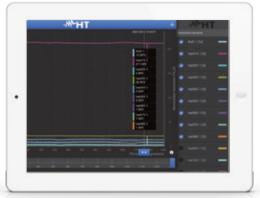
PQA820 is capable of recording all active, reactive and apparent powers over a long period, comparing them with cosphi, THD%, harmonics and power factor. Reduction of energy dissipation will be possible thanks to the HTanalysis App.



Tracking of the main quantities



Harmonics up to 49th.



Tracking of all harmonics.



IP65 - Waterproof and resistant to extreme weather conditions



Military Company

Tracking of powers



Jump function to check how much energy was consumed.



Example of analysis on THD% and power factor.

### **Functions**

- DC/AC TRMS voltage (4 inputs)
- DC/AC TRMS current (4 inputs)
- DC and AC active, reactive, apparent power
- · Active, reactive, apparent energy
- · Power factor and cosPhi
- · Analysis of voltage/current harmonic up to 49th order
- Voltage anomalies (sag, swell) with 10 ms resolution
- Voltage unbalance
- LED indication of phase sequence
- Frequency
- Parameter data table, graphs, harmonic histograms, voltage and current phasors with PC or iPad/iPhone and Android device connection
- Max 383 parameters simultaneously selectable
- Recording with integration period ranging between 5s and 60 min

## **Electrical** Specifications

#### **AC TRMS Voltage**

 $\begin{array}{ll} \text{Measuring range:} & 10.0\text{V} \div 265.0\text{V (L-N)} \\ & 50.0 \div 460.0\text{V (L-L)} \\ \text{Basic accuracy:} \ \pm (0.5\% \ \text{reading} \ + \ 0.2\text{V)} \end{array}$ 

Frequency: 42.5Hz ÷ 69.0Hz

### **Voltage anomalies (sags, swells)**

Measuring range: 15.0V ÷ 265.0V (L-N)
Basic accuracy: ±(1.0% reading + 2 digits)
Time resolution: 10ms @ 50Hz

Time accuracy: ±1/2 period

### AC/DC TRMS Current - Standard transducer (STD)

Transduced voltage range: 5.0mV ÷ 9999mV

Resolution: 0.1 mV

Basic accuracy:  $\pm (0.5\% \text{ reading})$ Frequency:  $42.5\text{Hz} \div 69.0\text{Hz}$ 

### DC and AC Active, Reactive, Apparent power

Measuring range: 0.000 ÷ 9999 kW/kVAR/kVA

Resolution: 0.001 kW/kVAR/kVA Basic accuracy: ±(0.7% reading)

### **Active, Reactive energy**

Measuring range: 0.000 ÷ 9999 kW/kVAR/kVA

Resolution: 0.001 kW/kVAR/kVA Basic accuracy: ±(0.7% reading)

### **Power factor (Cosphi)**

Measuring range: 0.20 ÷ 1.00

Resolution: 0.01

Basic accuracy: 0.6° ÷ 1.0°

### **Voltage/Current harmonics**

Range: DC ÷ 49th order Resolution: 0.1V / 0.1A

Basic accuracy: ±(5.0% reading + 2 digits) for DC ÷ 25th order

Frequency: 42.5Hz ÷ 69.0Hz

## **General** Specifications

### Simultaneously recorded parameters

- Line to Neutral and Line to Line voltages, DC voltage
- · Voltage anomalies (sags, swells)
- · Line current, Neutral current, DC current
- Voltage/Current harmonics
- Phase and total Active, Reactive, Apparent power
- · Phase and total power factor and cosphi
- Phase and total Active energy (class 2 EN61036)
- Phase and total Reactive energy (class 3 IEC1268)
- Maximum number of selectable parameters: 383
- Maximum number of voltage anomalies: 65530
- Integration period: 5, 10, 30s, 1, 2, 5, 10, 15, 60 min
- Recording duration: > 30 days (IP = 10 min)
- Power supply: rechargeable Li-ION battery
- External power supply: 100 ÷ 415V, 50/60 Hz
- PC interface: USB and WiFi
- Dimensions (L x D x H): 245 x 210 x 110mm 9.6 x 8.3 x 4.3in
- Weight (including batteries): 1.5 kg / 3.3lb
- Safety: IEC/EN61010-1, double insulation
- Pollution degree: 2
- Mechanical protection: IP65
- Measuring category: CAT IV 300V, max 415V among inputs
- · Reference standards: EN50160
- Working temperature: 0° ÷ 40°C / 32° ÷ 104°F
- Working humidity: <80%RH
- Storage temperature: -10° ÷ 60°C / 14° ÷ 140°F
- Storage humidity: <80%RH







### Standard accessories

- KITMPPACW Set of 4 measuring cables
- KITMPPACC Set of 4 alligator clips
- 606-IECN Adapters with magnetic ends, 4 pcs.
- HTFLEX33L 0÷100A, 0÷1000A AC flexible clamp, 174mm, 4 pcs.
- TOPVIEW2007 PC Windows software + USB cable
- BORSA2051 Carrying case
- Quick user's guide
- User's manual on CD-ROM
- Calibration certificate IS09000



## **Optional** accessories

- HP30C2 Clamp transducer 0÷200A, 0÷2000A AC, diameter 70mm
- HT96U Clamp transducer 0÷1A, 0÷100A, 0÷1000A AC, diameter 54mm
- HT98U Clamp transducer 1000A/1V DC, diameter 50mm
- HP30D1 Clamp transducer 1000A/1V DC, diameter 83mm
- HT903 Box 3 x 1 5A/1V for connection to external CTs
- ACONBIN Adapter for clamp transducers







M A C R O T E S T G 1 & G 2











Via della Boaria, 40 48018 Faenza (RA) Italia T +39 0546 621002 F +39 0546 621144 E-mail export@htitalia.it ht-instruments.it



### HT INSTRUMENTS AMERICAS LLC

3145 Bordentown Avenue W3, Parlin, NJ 08879 USA Tel. **1 719 421 9323** 

E-mail: sales@ht-instruments.us

ht-instruments.us



### HT INSTRUMENTS GMBH

Am Waldfriedhof, 1b D-41352 Korschenbroich, Deutschland Tel. + 49 (0)2161 564 581

Fax + 49 (0)2161 564 581

E-mail: info@ht-instruments.de

ht-instruments.de



### HT INSTRUMENTS SA

C/ Legalitat, 89 08024 Barcelona, España Tel. **+34 93 4081777** 

Fax **+34 93 4081777** 

E-mail: info@htinstruments.es

ht-instruments.es